LT. COL. MEHAR LITTLE ANGELS SR. SEC. SCHOOL SUMMER HOLIDAY HOMEWORK (2024-2025) CLASS – IV



It's summer time and school vacation has begun. It's time to play and have fun INDOORS.

Time to spend with your kith and kin.

May this summer bring you a lot of joy and happiness. I hope you have a great summer vacation.

"The holiday season is a perfect time to reflect on blessings and take out ways to make life better for those around us". Summer Vacation is the most awaited time for parents and kids alike. Thus, our responsibilities get double to keep our children active. Considering this, we have tried to keep "Summer Holidays Homework" simple and informative but interesting as well, so that our children love to spend their time in completing it. The objective of holidays homework is to enable our kids work independently and also to improve their academic skills.

Prepare a systematic timetable and follow it religiously from the very first day. Allow your children to complete homework on his/her own under your guidance. Holiday Homework is an interesting way to utilise the time in the most fruitful way. Summer Vacation is a time to exhilarate and rejuvenate oneself... It's a break from alarm clocks, all the hustle-bustle of the daily routine. It's time for fun, frolic, going for morning walks with family, playing for longer hours with friends, going for picnics, exploring new places and watching your favourite shows and movies. But there is a lot more that can be done to make vacation more interesting and meaningful. In order to facilitate learning and to develop regular study habits in children, we send this Holiday Homework for them. This homework has been designed keeping in mind the long break so that our learners stay connected to the ongoing process of learning. Children should be encouraged to sit for an hour at a time to concentrate on a given task on regular basis. This will keep them engaged throughout the holidays as well as keep the enthusiasm alive for completing the work. The work is to be done neatly and submitted to the teachers after the vacation. Wishing you all a very enjoyable and fun-packed summer break!



GENERAL INSTRUCTIONS

- 1) Do your homework in neat handwriting.
- 2) Use creative ideas to complete your homework yourself.
- 3) Submit your homework when the school reopens.
- 4) Don't forget to write your name, class& section and roll no. on each and every sheet of your work.
- 5) Take the printouts of the given worksheets and do them.

ENGLISH

- 1) <u>Gulmohar Reader</u>- Learn all the Word-Meanings, Make-Sentences, Question-Answers and Reference to Context of Lesson 1 and 2 and Poem- Seeds.
- **The Grammar Connect** Practice all the exercises of grammar lessons done till now.
- **Cursive Writing** Do atleast three pages of writing per week in a separate thin notebook. Cover the notebook with coloured sheet and decorate it accordingly.
- **4)** Mask Making- Read Panchatantra Stories and make a FACE MASK of any one favourite character of your choice. Attach a string/ an elastic also to make it wearable.
- 5) Read the given stories and do the following on A-4 size sheets.
 - a) Draw the cover page.
 - b) Write the title of the story in a creative font and style.
 - c) Name all the characters of the story and paste/draw the related pictures of those characters also.
 - d) Write few lines about any two characters.
 - e) Write the summary and moral of the story.
 - Suggestive Reading-a) The Blue Umbrella- Ruskin Bond
 - b) Getting Granny's Glasses- Ruskin Bond
 - c) Crazy Times with Uncle Ken- Ruskin Bond

हिंदी

- 1) सोन चिरैया: पाठ 1 और 2 याद कीजिए। पाठ 3 और 4 दो बार पढ़िए।
- 2) **व्याकरण पुष्प**: पाठ 1 और 2 याद कीजिए। पाठ 3 और 4 पढ़कर अभ्यास कार्य स्वयं करने की कोशिश कीजिए।
- 3) सुलेख: प्रत्येक हफ़्ते तीन पृष्ठ सुलेख लिखिए। यह कार्य एक अलग पुस्तिका में कीजिए।
- 4) 'योग दिवस' पर एक नारा (slogan) लिखते हुए सुन्दर सा बुकमार्क बनाइए।
- 5) रचनात्मक कार्य: 'साहस' विषय पर कविताएँ पढ़िए और कोई एक कविता ए -3 शीट पर लिखिए तथा संबंधित चित्र बनाइए /चिपकाइए।
- 6) परियोजना कार्य: ए -3 शीट पर 'योग का महत्व' विषय पर पोस्टर बनाइए ।

MATHEMATICS

- 1) Revise Chapters-1 and 2.
- 2) Learn tables 2 to 15.
- 3) **PROJECT**:

Topic: My City Calculation

(Use A-4 ruled coloured sheets, coloured pens. Make its cover page: containing-Name, Class, Roll No, Subject, Topic). Tag all the sheets together.

Explore the pincode of five major areas of your city. Fill the data in the table "My City".

	MY CITY										
S.NO.	AREA NAME	PINCODE									
1.	Paschim Vihar	110063									
2.											
3.											
4.											
5.											

- 1. Put commas, write number names of all the pincodes.
- 2. Arrange the pincodes in ascending order.
- 3. Write the place value of all the digits of the smallest pincode number.
- 4. Write the greatest pincode in expanded form.
- 5. Find the sum of all the pincodes and write the sum in words.
- 6. Write the successor of second pincode.

4) **SUBJECT ENRICHMENT ACTIVITIES:**

(Use A-3 size coloured sheets, coloured marker pens, decorative material and be creative.)

- a) Collect the information about any 2 Indian Mathematicians and their contribution to the subject. Paste their pictures also.
- b) Search and write the names and symbols of the currencies of any ten countries. Use pictures also, if possible.

ENVIRONMENTAL STUDIES

- 1) Read Lessons 1 to 3. Revise book exercises and the work done in the classwork copy. Practice the diagrams done in the copy related to these lessons.
 - 2) Do the worksheets given at the end. Take its print out and write answers in it.

3) Creative work

We eat different varieties of food in our daily diet. Different food items provide different nutrients to our body. Make a neat and presentable chart using a A-3 size coloured sheet showing food items rich in nutrients according to your roll numbers. Paste or draw pictures of food items and write few lines related to it.

a) Roll number 1 to 10 Carbohydrates- rich Foods

b) Roll number 11 to 20 Fats- rich Foods

c) Roll number 21 to 30 Protein- rich Foods

d) Roll number 31 onwards Vitamins and minerals- rich Foods

GENERAL KNOWLEDGE

- 1) Learn all the activities done till now.
- 2) Read the newspaper daily and make a colourful scrap file pasting five current news on daily basis.
- 3) Draw the sketch of a human body on an A-3 size sheet and show all the internal organs with the help of grocery items. (youtube link for reference) https://www.youtube.com/watch?v=e6u6ZagffXs
- 4) Visit your nearby garden and collect the leaves of all shapes and sizes and paste them on an A-3 size sheets. (You can use your creative ideas to present your **LEAF PROJECT** creatively.)

COMPUTER

1) Do the given worksheet.

ART & CRAFT

- 1) Draw a landscape with water colours on A-3 or A-2 size sheets.
- 2) Make a planter from waste material.

MEAL PLANNING

- 1) Prepare a flyer on benefits of millets in our day-to-day life.
- 2) Make an informative collage on millets, its types and importance of different millets.



ART INTEGRATED PROJECT WORK ON LAKSHADWEEP.

GENERAL INSTRUCTIONS:

- 1) An integrated project report to be made for all the subjects.
- 2) All the work should be handwritten and marks will be awarded for the same.
- 3) Use colourful A-4 size sheets to present your project report and get it spiral bound after completing the work of all the subjects.
- 4) Make a cover page of your project file showing your name, class and section and session.
- 5) Make an index of your project report showing the topic and page numbers.
- 6) The written work should be on right hand side and drawing or pasting work should be done on left hand side.
- 7) Written work should be done on colourful ruled sheets and drawing or pasting work should be on plain colourful sheets.
- 8) The work of different subjects should be properly separated by mentioning the name of the subject on a separate sheet.

ENGLISH

- 1) Paste ten pictures of the festivals observed by the community in Lakshadweep.
- 2) Also write in about 100 words describing any two festivals.

HINDI

- 1) लक्षद्वीप अपनी प्राकृतिक सुंदरता के लिए प्रसिद्ध है। द्वीप की सुंदरता दर्शाते हुए 5 पिक्चर्स चिपकाएँ।
- 2) लक्षद्वीप की सुंदरता के बारे में एक कहानी बनाइए।

MATHEMATICS

- 1) Mention the number of islands in Lakshadweep.
- 2) Also show the area and population of these islands through a bar graph or pie chart.

E.V.S.

1) Write in two pages about the climate, clothes, food and beverages popular in Lakshadweep. You can draw or paste the pictures related to the same.

<u>G.K.</u>

- 1) Name the languages spoken in Laakshadweep island.
- 2) Also write the brief history of the island.

COMPUTER

1) Make a Power Point Presentation of 8 slides on Lakshadweep islands.

LT. COL. MEHAR LITTLE ANGELS SR. SEC. SCHOOL ENGLISH CLASS – 4 CROSSWORD PUZZLE

NAME-

H C R E E K I	
	Н
E S W E E T F	E
E F L E E T T	E
S K N E E L E	L
E S T E E L E	S
A S L E E P N	X
building material from iron roup of ships bend on one knee	
mall stream	
Royal family member	

10. They help the vehicle to move_____

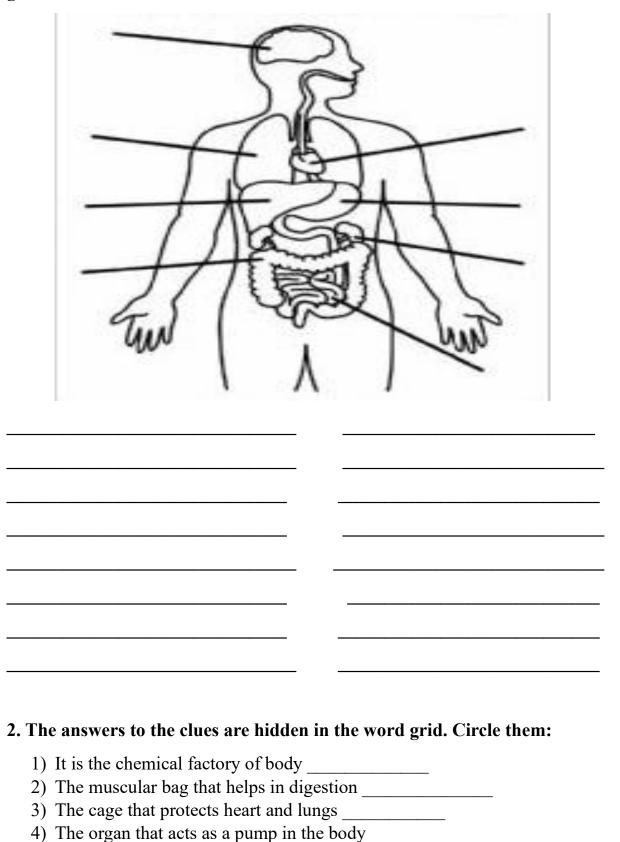
ले. कर्नल. मेहर लिटिल एन्जिल्स सी. सै. विद्यालय विषय - हिन्दी कक्षा -चौथी

नाम		
कक्षा		
अनुक्रमांक		
प्रश्न.1. नीचे दिए गए प्रश्नों के उत्तर वर्ग पहेली में से ढूँढ़कर • भाषा के कितने रूप हैं?	: लिखिए।	
• भारत की राष्ट्रभाषा	 _ है।	
• भाषा के शुद्ध रूप का ज्ञान		_ करता है।
 अपने विचारों और भावों को प्रकट कर 	ने का साधन	
है।		
 लिखने के ढंग को क्या कहते हैं? 		
• पंजाबी भाषा की लिपि	है।	
• अंग्रेजी भाषा की लिपि		_
• अंतराष्ट्रीय भाषा	है।	
 लिखना और पढ़ना भाषा का 	रूप	है।
	_ रूप है।	
• बंगाली भाषा की लिपि	है।	
 संस्कृत भाषा की लिपि 		है।

दे	दी	व्या	क	र	ण	टा	मौ
व	हिं	दी	क	वें	मा	स	खि
ना	दो	ख	खी	ना	ग्ला	भा	क
ग	ज	मु	न	का	बां	ली	भा
री	रू	म	लि	खि	त	भा	षा
गु	रो	भा	पि	षा	अं	ग्रे	जी

LT. COL. MEHAR LITTLE ANGELS SR. SEC. SCHOOL ENVIRONMENTAL SCIENCE WORKSHEET

1.Label the different organs of human body and write their functions in the space given below-



5) The organ that acts as a filter in the body

K	X	J	A	N	A	S	F
S	T	О	M	A	С	Н	G
R	P	I	Q	S	X	Е	S
L	U	N	G	S	V	A	В
L	I	V	Е	R	U	R	R
K	I	D	N	Е	Y	T	A
R	I	В	С	A	G	Е	G


3. Complete the crossword using the given hints:

DOWN

- 1. You should not eat this food.
- 2. Use this to extinguish fire caused by short circuits.
- 3. Learn this before doing water sports.
- 4. You should do this carefully on the road.

ACROSS

- 5. Always walk on this while walking on the road
- 6. Contaminated food and water can cause this.
- 7. Matchsticks and lighters can cause this.
- 8. The box should always be kept handy in case of emergency.



1) Food poisonin	-	a. preservative							
2) Sugar	b. ch	b. chips							
3) Drying	c. air	c. air tight container							
4) Canning	d. na	d. nauseae. a method of preserving food							
5) Salting	e. a r								
5. Complete the	tabular chart -								
NUTRIENT	FOODS WITH	WHAT IT IS USED							
GROUP	NUTRIENT IN	FOR IN HUMAN							
		BODY							
CARBOHYDRATES									
DD OFFINIA									
PROTEINS									
FATS									
VITAMINS AND									
MINERALS									
NAME									
CLASS									
ROLL NO.									

4. Match the following-

LT. COL. MEHAR LITTLE ANGELS SR. SEC. SCHOOL G.K. CLASS – 4 WORKSHEET

NAME	
CLASS-	
ROLL NO.	

Q.1. Find all the colours in the given crossword puzzle. Colour them with the colours. One has been done for you.

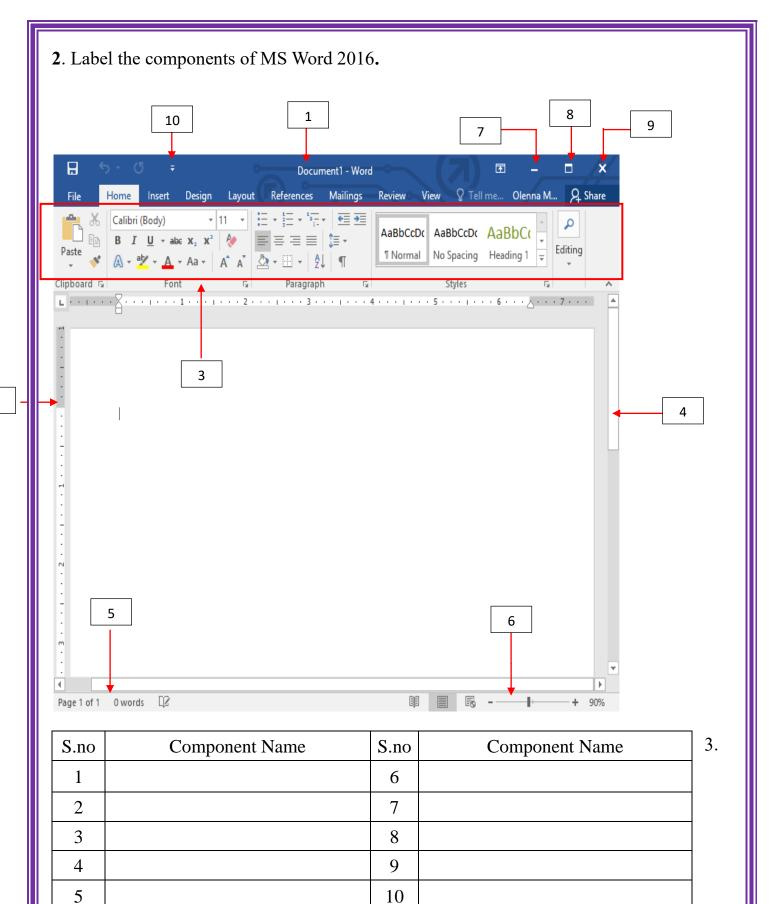
INDIGO	RED	GREY	CRIMSON
BLACK	AZURE	GOLD	ORANGE
PURPLE	BROWN	JADE	LAVENDER
PINK	WHITE	BLUE	YELLOW
VIOLET	SILVER	OLIVE	BURGUNDY
CYAN	NAVY BLUE	GREEN	CHOCOLATE

Α	R	٧	W	D	Q	Α	Ε	U	D	P	I	N	K	D	I	L	Q	D	S
W	Z	W	Н	I	T	Ε	L	N	С	Α	U	С	F	٧	G	٧	Ε	K	Р
М	S	2	S	D	F	G	H	L	Α	٧	E	N	D	E	R	R	Т	Z	Р
Α	Q	Е	Z	0	R	Α	2	G	Ε	W	0	R	Н	N	E	L	۵	В	Н
С	Q	Е	L	X	0	В	Η	Р	T	С	S	Р	W	D	Ε	J	L	Р	0
Ε	Q	-	N	D	L	G	L	Y	R	E	K	T	Р	X	N	N	0	Ε	F
Α	V	D	R	J	F	G	Η	J	Р	U	R	Р	L	Ε	Q	U	C	Υ	Q
E	S	F	S	Α	Т	Α	G	L	С	L	F	0	S	V	В	M	Υ	Ε	ı
R	С	C	I	N	D	-	G	0	Ε	В	T	С	V	С	М	U	0	R	K
U	W	ď	L	J	М	כ	L	F	0	Q	В	R	0	W	N	٧	2	G	Р
Z	D	X	٧	٧	Υ	Е	L	L	0	W	Υ	Ε	E	Р	R	G	Α	Е	Р
Α	0	C	Ε	S	С	G	L	D	J	S	K	S	K	D	ı	Q	K	М	С
S	С	S	R	W	Ε	R	С	R	ı	М	S	0	N	J	0	С	S	R	Υ
С	М	D	Ε	Υ	D	S	G	2	S	Z	F	X	W	U	Ε	Р	S	ď	Α
X	Α	J	В	С	Н	0	C	0	L	Α	T	Ε	R	D	Н	С	٧	L	N
N	Α	٧	Υ	В	L	J	Ε	C	I	X	В	L	Α	С	K	D	Р	H	С
В	D	F	G	D	Н	X	Υ	В	I	D	D	J	S	F	E	J	0	G	N
٧	V	_	0	L	E	T	-	F	ı	S	В	U	R	G	U	N	D	Υ	Z

LT. COL. MEHAR LITTLE ANGELS SR. SEC. SCHOOL COMPUTER WORKSHEET

1. Identify the Input and Output Devices.





Make a Colourful poster of shortcut keys of MS Word on A3 Sheet.

- 4. Write 5 lines on My Family in MS Word.
- 5. Learn and revise Chapter 1- More about Computer System.